

TAI-SAW TECHNOLOGY CO., LTD.

Taoyuan, 324, Taiwan, R.O.C. TEL: 886-3-4690038 FAX: 886-3-4697532 E-mail: tstsales@mail.taisaw.com Web: www.taisaw.com

Product Specifications Approval Sheet

Product Description: Crystal Unit SMD 2.5x2.0 40.0MHz

TST Part No.: TZ0977B

Customer Part No.:

Customer signature req	uired	
Company:		
Division:		
Approved by :		
Date:		
Checked by:	Yifan Chen	litan
Approved by:	Kelly Huang	Kelly Huang
		' J V
Date:	08/29/2019	

- 1. Customer signed back is required before TST can proceed with sample build and receive orders.
- 2. Orders received without customer signed back will be regarded as agreement on the specifications.
- 3. Any specifications changes must be approved upon by both parties and a new revision of specifications shall be released to reflect the changes.

TAI-SAW TECHNOLOGY CO., LTD.

TST DCC Release document 1/7

FR-71S03-02

TAI-SAW TECHNOLOGY CO., LTD. Crystal Unit SMD 2.5x2.0 40.0MHz

MODEL NO.: TZ0977B

REV. NO.: 3

Revise:

Rev.	Rev.	Rev. Account	Date	Ref. No.	Revised by
	Page				
1	N/A	Initial release	05/08/09'	N/A	Kelly Huang
2	3	Changed RS from 50 to 30 ohm	08/04/09'	ECN-200900340	Kelly Huang
3	4	Update Marking Rule	08/29/19'	ECN-201900400	Yifan Chen

TAI-SAW TECHNOLOGY CO., LTD. Crystal Unit SMD 2.5x2.0 40.0MHz

MODEL NO.: TZ0977B

REV. NO.: 3

Features:

- Surface Mount Hermetic Package
- Excellent Reliability Performance
- Good Frequency Perturbation and Stability over temperature
- Ultra Miniature Package
- Moisture Sensitivity Level (MSL) : Level-1

Description and Applications:

Surface mount 2.5mmx2.0mm crystal unit for use in wireless communications devices, especially for a need of ultra miniature package for mobility.

Electrical Specifications:

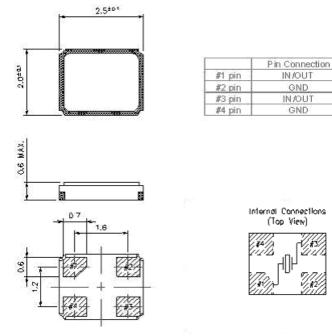
TZ0977B	Specification
Nominal Frequency	40.000000 MHz
Mode of Oscillation	Fundamental
Storage Temperature Range	-40°C to +85°C
Operating Temperature Range	-20°C to +85°C
Frequency Stability over Operating Temperature Range	+/-10 ppm (referred to the value at 25°C)
Frequency Make Tolerance (FL)	+/-10 ppm @ 25°C +/- 3°C
Equivalent Series Resistance (ESR)	30 Ω max
Nominal Drive Level	10uW typical , 200uW max
Shunt Capacitance (Co)	5.0 pF max
Load Capacitance (CL)	15 pF
Aging	+/-1ppm/year
Insulation Resistance	500 MΩ min./DC 100V
Marking	Laser Marking
Unit Weight	9.5 +/-0.5mg



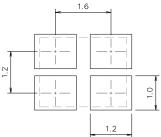
TST DCC Release document

Mechanical Dimensions (mm):

Base



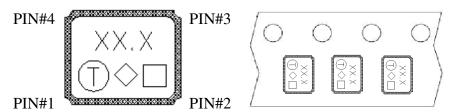
Recommended Land Pattern: (unit: mm)



Marking:

Line 1: Frequency (40.0)

Line 2: TST Logo + Date Code (\bigcirc) + Product Code (\square is TST internal tracking code, could be a~z and A~Z, 1 or 2 letters, underline or no underline)



The inner vision of PIN#1,PIN#4 side is XTAL blank mounting pad.

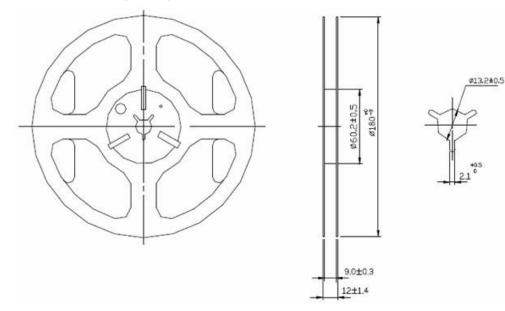
WK01	WK02	WK03	WK04	WK05	WK06	WK07	WK08	WK09	WK10	WK11	WK12	WK13
A	В	С	D	Е	F	G	Н	I	J	К	L	М
WK14	WK15	WK16	WK17	WK18	WK19	WK20	WK21	WK22	WK23	WK24	WK25	WK26
N	0	Р	Q	R	S	Т	U	V	W	Х	Y	Z
WK27	WK28	WK29	WK30	WK31	WK32	WK33	WK34	WK35	WK36	WK37	WK38	WK39
а	b	С	d	е	f	g	h	i	j	k	I	m
WK40	WK41	WK42	WK43	WK44	WK45	WK46	WK47	WK48	WK49	WK50	WK51	WK52
n	0	р	q	r	S	t	u	v	w	х	у	z

TST DCC Release document

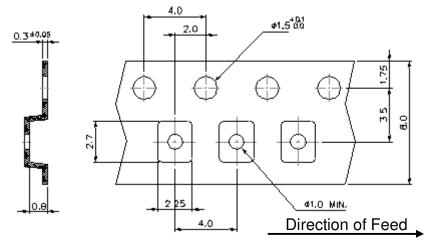
Product Code Table: (Under line With Even Year and Odd Year for Nothing)

	Product Code					
2013	2015	2017	2019	2021	2023	
2014	2016	2018	2020	2022	2024	

Reel Dimensions (mm):



Tape Dimensions (mm):

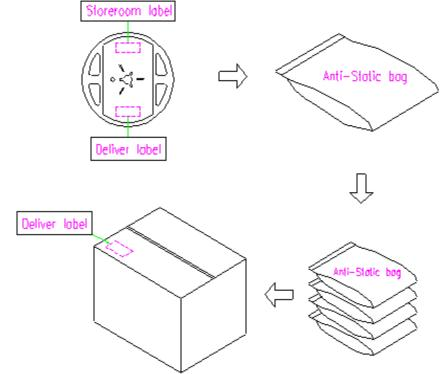


[NOTE]:

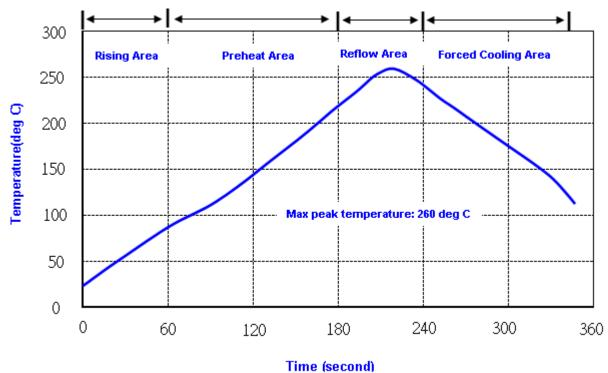
- 1. Unless otherwise specified tolerance on dimension +/-0.1 mm.
- 2. Material: conductive polystyrene with color black.
- 3. 10 pitch cumulative tolerance +/-0.2 mm.

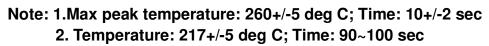
Packing Quantity/Packing:

3K pcs maximum per reel









TAI-SAW TECHNOLOGY CO., LTD.

TST DCC Release document

Reliability Specifications

Test name							
Mechanical characteristics							
resistance to Soldering heat (IR reflow)	Temp./ Duration : 265°C /10sec ×2 times Total time : 4min.(IR-reflow)	EIAJED-4701 -300(301)M(II)					
Vibration	Total peak amplitude : 1.5mmVibration frequency: 10 to 2000 HzSweep period: 20 minuteVibration directions: 3 mutually perpendicularDuration: 2 hr / direc.	MIL-STD 202G method 204					
Mechanical Shock	directions : 3 impacts per axis Acceleration : 3000g's, +20/-0 % Duration : 0.3 ms (total 18 shocks) Waveform : Half-sine	MIL-STD 202G method 213					
Solderability	Solder Temperature:265±5 ℃ Duration time: 5±0.5 seconds.	J-STD-002					
Environmental	characteristics						
Thermal Shock	Heat cycle conditions -40 °C (30min) ←→ 85 °C (30min) * cycle time : 10 times	MIL-STD 883G method 1010.8					
Humidity test	Temperature : 85 ± 2 ℃ Relative humidity : 85% Duration : 96 hours	MIL-STD 202G method 103					
Dry heat	Temperature : $125 \pm 2 \degree$	MIL-STD 202G					
(Aging test)	Duration : 168 hours	method 108A					
Cold resistance (Low Temp Storage)	Temperature :-40 ± 2 ℃ Duration : 96 hours	IEC 60068-2-1					